



Specification Sheet

DALI Extender

The DALI Extender extends the SR bus to the DALI bus and enables multiple applications requiring to connect SR devices to DALI drivers or DALI emergency drivers. The DALI Extender provides supply to SR bus and DALI bus.

This device enables longer cost effective trunking lines with lower number of sensors, remote testing of emergency luminaires and connection to third-party tunable white drivers making our system inclusive.

The DALI Extender can be installed independently or be built-in to luminaire.

DALI Extender

Features

- SR/DALI transceiver
- Reinforced insulation between all ports
- DALI bus is protected for miswiring to mains, and has surge protections
- Supports third-party tunable driver DT8 drivers
- Each DALI Extender supports upto 20 DALI control gear
- Extends Interact system to:
 - Multiple DALI drivers with DALI part 251 to 253
 - DT8 tunable white drivers
 - Remote emergency testing of DALI emergency luminaire*
- Current limitation
- Short circuit protection
- Independent or built-in installation

Note

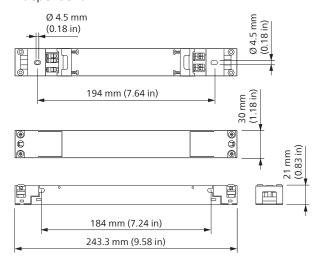
See system release notes for supported types of DALI drivers and emergency luminaires.

Applications

- Indoor applications
- Primary application space is cable trays in industry and in retail
- Used in dual standard systems

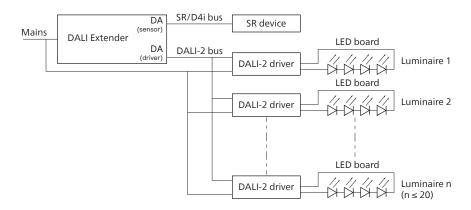
Dimensional drawing

Independent



Built-in (0.12 in) (0.18 in)

Wiring diagram



Specifications

Physical information		Electrical input data		
Weight independent version	0.084 kg (2.96 oz)	Rated AC input voltage	220 to 240 V _{ac} , tolerance ±10%	
	0.0551 (0.00	AC input frequency	50 to 60 Hz	
Weight built-in version	0.065 kg (2.29 oz)	Rated DC input voltage	186 to 250 V _{dc}	
Input wire cross-section (solid or stranded conductor wire)	0.75 to 2.5 mm ² (AWG-18 to AWG-12)	(emergency application)		
		Surge protection differential mode	2 kV	
Output wire cross-section (solid or stranded conductor wire)	0.3 to 1.5 mm ² (AWG-22 to AWG-16)	Surge protection common mode	4 kV	
In- and output wire strip length	8.5 to 9.5 mm (0.31 to 0.35 in)	Standby power	0.5 W, no load on SR and DALI port at rated AC input voltage	
Input cable thickness	6 to 11 mm (0.24 to 0.43 in)	Electrical output data SR port		
Output cable thickness	5 to 8 mm (0.20 to 0.31 in)	Output voltage	12 to 20.5 V _{dc}	
Maximum cable length SR/D4i bus	2 m (6,6 ft)	Minimal garanteed output current	92 mA	
Housing	White polycarbonate (PC)	Maximum output current	125 mA	
Environmental data		Surge protection differential mode	0.03 kV	
Operation ambient temperature	-40 to +60 °C (-40 to +140 °F), higher ambient temperature allowed as long as T _{case-max} is	Surge protection common mode	0.25 kV	
	not exceeded	Electrical output data DALI port		
T _{case-max}	75 °C (167 °F)	Output voltage	12 to 20.5 V _{dc}	
Operation relative humidity	10 to 90%, non condensing	Minimal garanteed output	52 mA	
Storage temperature	-40 to +85 °C (-40 to +185 °F)	current		
Storage humidity	5 to 95%, non condensing	Maximum output current	70 mA	
		Surge protection differential mode	0.5 kV	
		Surge protection common mode	1.0 kV	

Specification Sheet - DALI Extender

Lifetime

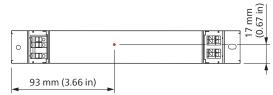
Lifetime at Tcase = 60 °C (140 °F)	100 000 hours, maximum failures = 10%
Failure rate at Tcase = 60 °C (140 °F)	<1000 PPM, per 1000 hour

Compliance and approval

CISPR 15/EN IEC 55015	Limits and methods of measurement of radio disturbance characteristics of electrical lighting and similar equipment.	
IEC/EN IEC 60598-1	Luminaires - Part 1: General requirements and tests	
IEC/EN IEC 61000-3-2	EMC- Part 3-2: Limits for harmonic current emissions	
IEC/EN 61000-3-3	EMC - Part 3-3: Limitation of voltage changes, voltage fluctuations and flicker in public low-voltage supply systems	
IEC/EN 61347-2-11	Lamps and related equipment	
IEC/EN 61547	Equipment for general lighting purposes - EMC immunity requirements	
IEC 62386-101:2022	DALI General requirements system components	
GB/T 15092.1-2010	Switches for appliances - part 1	
GB 19510.12-2005	Lamp control gear - part 12	
GB/T 17743-2021	EMC standard	

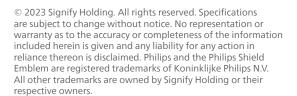
Temperature measuring point

Built-in



Ordering data

Туре	MOQ	Order code
DALI Extender	1	9137 010 66203



CE UK & W 5 COC

